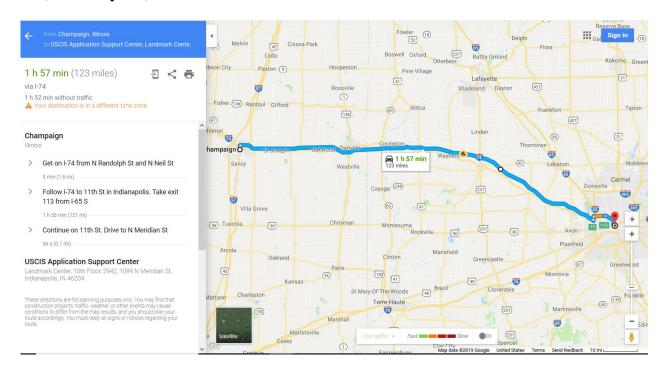
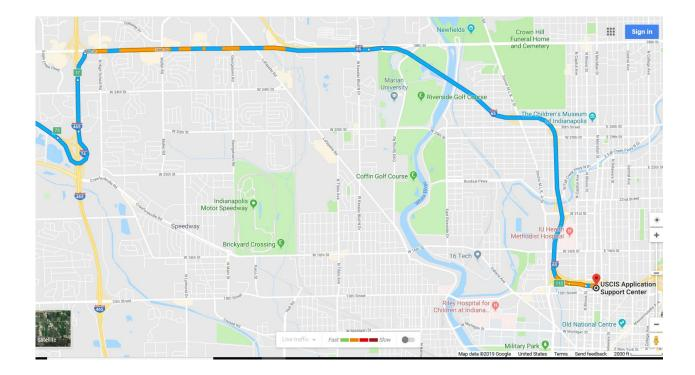
## IMMIGRATION RELATED TRANSPORTATION GUIDE INDIANAPOLIS

developed by Barbara Lillyman and edited by David Dorman **1 February 2019** (rev. 3/6/2019)

## USCIS Application Support Center: Landmark Center 10th Floor, 1099 North Meridian Street, Indianapolis, IN 46204-2942





Driving from Urbana to the USCIS branch office In Indianapolis takes about two hours, depending on traffic. NOTE: Indianapolis is in the Eastern Time Zone, so it is ususally one hour ahead of C-U. Your GPS may change the route based on current traffic patterns, but here is one way to get there:

I-74 East to

I-469 North to

38th Street Exit

(Stay In Merge Lane of I-469 North as it's the Exit-only lane for 38th St, the next exit after merging onto I-469)

Merge onto I-65 to

Meridian Street Exit

(Off the exit ramp, though, at stop light, continue straight and cross over Illinois Street to next intersection to Meridian Street)

There is an alternate route: your GPS May direct you to take I-74 East to Rt. 32 to I-65 to Meridian Street, to avoid traffic.

Turn Right onto Meridian and the USCIS building will be immediately to the left.

Turn left at next street and you'll see what they term the "Southeast Entrance" where you'll enter:



## PARKING

There is a parking lot with free parking for visitors, but do not park in spaces marked for Disciple of Christ or US government vehicles. Facing the building from the parking lot, the Southeast entrance is to the left:



There are disability parking spaces available nearer to the entrance, but no circle drop-off in front of door for low-mobility visitors.



Just another view of parking lot looking from building, and near the entrance to lot.




If the parking lot is full or otherwise unavailable, you can park at a metered space on the adjacent street east of the building. You can pay via card, coin or a downloadable parking app. Here is a view of metered parking.



As you enter the building, a sign-in sheet is at the corner of the Information Desk. Only your client(s) need to sign in, but you may have to help your client fill out and sign the sign-in sheet.

The Elevator bank is straight ahead:



The entrance to USCIS office is immediately off the elevator on 10th floor:



There may or may not be a line when you arrive, but you would queue up to enter to the left for a security check, like at an airport. Make sure pockets are empty and make sure belt with buckles are removed!

For biometrics appointment, once through security, you can just have a seat in the waiting area. There is no need to check in. Restrooms are accessible from the office waiting area.

When leaving the building, be sure the client fills out the "Time Out" column in the sign in sheet.

On return trip, get back on I-65 via Illinois Street and remain on I-65 N to Rt 32 West (Lebanon/Crawfordsville Exit?) back to I-74 West.

## A NOTE ON DOCUMENTS TO BRING WITH YOU

Be sure to take copies of all documents you might need. If you are not sure whether or not you will need a document, bring it along just in case. BRING COPIES, NOT ORIGINALS. Any documents you hand over will not be returned.